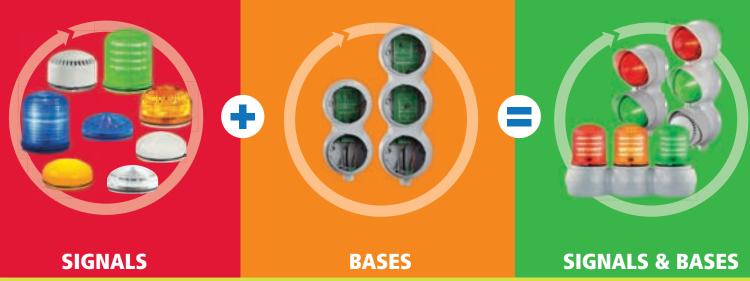


StreamLine ®

DOCK BASES



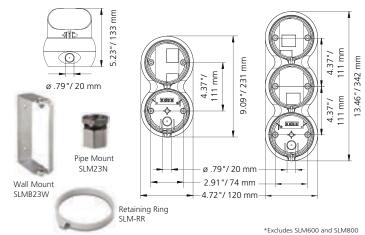
Introducing the New StreamLine® 2-Stack and 3-Stack Dock Bases, the latest addition to the popular StreamLine® Modular Series product line. Available in 24VAC/DC or 120-240VAC, these dock bases can be configured with StreamLine® modular audible or visual signals\*.



# **SLMB2** and **SLMB3**

The StreamLine® Dock Light Base option is ideal for indoor or outdoor applications in high foot traffic areas including parking garages, factories, and loading docks.

Models SLMB2, 2-stack dock light, and SLMB3, 3-stack dock light, allow for one function per position. Each base comes standard to surface mount with visors included. Optional wall (SLMB23W) and 1/2 " NPT pipe (SLMB23N) mounting options are sold separately. If additional side visibility is needed, the visors can be replaced with retaining rings (SLM-RR).



#### **SLM100**









SLM100 is available in five colors and offers three separate light effects (steady, flashing or rotating), controllable via independent electric contacts.

## SLM300 and SLM350









SLM300 (proximity) and SLM350 (long-distance) low-profile signals are available in five colors and offer three different light effects (steady, flashing, strobe), controllable via independent electric contacts.

### **SLM500**







SLM500 is an audible/visual LED beacon and sounder that allows three separate levels of alarm (alert, pre-alarm, alarm) controllable via independent electric contacts. SLM500 offers two light effects (steady or flashing) and 64 different tones (selectable via dip-switch) through two inputs, adjustable between 65 dB(A) and 105 dB(A).

### **SLM200**









SLM200 is available in five colors and offers three separate light effects (flashing, simulated strobe or random), controllable via independent electric contacts.

## SLM1400 and SLM1450











SLM1400 (proximity) SLM1450 (long-distance) low-profile signals allow for three levels of alarm. For each channel, eight different colors and five light effects (steady, 1x flash, 2x flash, 4x flash and random) can be selected.

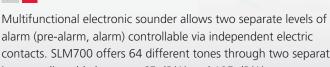
#### **SLM700**



alarm (pre-alarm, alarm) controllable via independent electric contacts. SLM700 offers 64 different tones through two separate inputs, adjustable between 65 dB(A) and 105 dB(A).











Note: IP and NEMA ratings are dependent on top audible or visual signaling devices selected. See individual product data sheets for more information.