

Allegiant_®

Fire/EMS Light Bars



FEATURES

- Low-profile, dual-color, linear light bar available in 45", 53", 61" and 70" lengths
- Models are available in 12/24 Vdc
- Top domes are available in Amber, Black, Blue, Clear, Gray and Red
- SpectraLux® LED reflector technology is configurable in combinations of Amber, Blue, Green, Red and White
- · Configurable alley and takedown positions
- Solaris® LED reflector technology for better optical efficiency and superior off-axis warning
- FSJoint enables the synchronization and programming of light bars and exterior/ interior lights that works in conjunction with the Pathfinder® Siren (serial models only)
- White LEDs can be utilized as takedowns and flood lighting
- ROC (Reliable Onboard Circuitry™) reduces potential failure points
- Auto dim option
- Optional built in SignalMaster™ directional warning
- (28) Built-in flash patterns
- Models available with FS Convergence Network for "plug-n-play" installation and programming
- · Five-year warranty

The Allegiant light bar features a low-profile, linear design that provides a superior multi-color warning on vehicular applications. Designed to keep emergency personnel safe on the road, the Allegiant includes (28) high-performing, attention-getting flash patterns, built-in SignalMaster™, and impressive floodlight capabilities.

SpectraLux® Lights the Way

Exclusive to Federal Signal, the SpectraLux multi-color LED technology provides the ability for a LED light source to change color while in operation. In each module of the light bar, the LEDs can change through user-selected flash patterns between Amber, Blue, Red, and White (up to 2 in each module).



53" Allegiant light bar, Red LED Warning Lights and White LED Takedowns, all Red top domes

Patented Solaris and ROC (Reliable Onboard Circuitry...)

Built with Solaris® LED reflector technology, the Allegiant® light bar is engineered to significantly increase off-axis warning and maximize the LED light source to eliminate dark spots and increase visibility while on the road. ROC technology minimizes potential failure points in the light bar — replacing wires, connectors, and assemblies with PCB assemblies to reduce labor repair time and increase road time for law enforcement personnel.



FSJoin™

Programming is made easy with FSJoin in conjunction with Pathfinder_® light/siren controller. Through the Convergence Network software, multiple warning devices can be programmed to synchronize to create a unified vehicle solution.

APPROVALS

- NFPA 1901
- SAE J845 Class 1 (Amber, Blue, Red, White)
- SAE J595 Class 1 (Amber, Blue, Red, White)
- GSA-KKK-A-1822F (Amber, Red, White)
- CCR Title 13 Class B (Amber, Blue, Red)
- IP65













Easy to Install and Operate

The Allegiant is available in traditional cable (discrete) and Convergence Network (serial) models. The discrete version features front/rear control, two modes of operation, and low power mode. Options including front flood, rear white lighting, bed light, and S/T/T are available. The serial models offer all the features and options of the discrete with additions of SignalMasterTM and cruise mode.

Configurable to Fit Your Needs

There are multiple mounting options available for the Allegiant light bar, including permanent, flat, hook, and low hook. The Allegiant comes in standard lengths of 45", 53", 61", and 70", and LED modules color combinations can be custom configured to fit your needs of warning lights.

| SPECIFICATIONS LED Color A B G | Lens Color R W A B | B C G R | | | | | |
|------------------------------------|---------------------|-------------------------------|--------------------|--------------------|--------------------|--|--|
| | ALGT21 | ALGT45 | ALGT53 | ALGT61 | ALGT70 | | |
| VOLTAGE | | | 12-24 Vdc | | | | |
| CURRENT DRAW @12 VDC | 7 A | 9 A | 11 A | 13 A | 15 A | | |
| CURRENT DRAW @24 VDC | N/A | 5 A | 6 A | 7 A | 8 A | | |
| OPERATING TEMP. | | -40° to 149° F (40° to 65° C) | | | | | |
| PHYSICAL SPECIFICATIONS LIGHT HEAD | | | | | | | |
| LENGTH | 20.7 in (52.6 cm) | 44.5 in (113.0 cm) | 52.7 in (133.9 cm) | 60.9 in (154.7 cm) | 69.1 in (175.5 cm) | | |
| WIDTH | 11.2 in (28.5 cm) | 11.2 in (28.4 cm) | 11.2 in (28.4 cm) | 11.2 in (28.4 cm) | 11.2 in (28.4 cm) | | |
| HEIGHT | 1.8 in 94.6 cm) | 2.0 in (5.1 cm) | 2.0 in (5.1 cm) | 2.0 in (5.1 cm) | 2.0 in (5.1 cm) | | |
| SHIP WEIGHT | | | | | | | |
| | 16 lb (17 2 ka) | 23 0 lb (10 4 kg) | 26 6 lb (12 1 kg) | 30 2 lb (13 7 kg) | 33 8 lb (15 3 kg) | | |

^{*} Voltage, Current draw, and Amp draw based on a 50% flash rate for a fully populated light bar

OPTIONS

| | SINGLE-COLOR LED COUNT | DUAL-COLOR LED COUNT |
|-----------------------------------|---------------------------|-------------------------|
| WARNING FLOOD/TAKEDOWN REFLECTORS | 6 | 12 |
| ALLEY LIGHT REFLECTOR | 3 | 6 |
| CORNER REFLECTOR | 12 | 24 |
| SIGNALMASTER REFLECTORS | 6 | 12 |








HOW TO ORDER: SERIAL MODELS

ALL MODELS BELOW ARE 12 VDC. TO CONFIGURE A CUSTOM ALLEGIANT, VISIT THE FEDERAL SIGNAL ONLINE CONFIGURATOR


| MODEL | LENGTH | WARNING LIGHT CAPABILITY | WHITE LED FLOOD LIGHTS | WHITE LED TD/ ALLEY LIGHTS | AMBER LED SIGNALMASTER | TOP DOME COLOR | MOUNT | SERIAL |
|----------------|---------|--------------------------------|---------------------------|-------------------------------|---------------------------|-------------------|--------------------------|--------|
| ALGT21-FIRE1 | 21-inch | Red/White | | Takedowns only | | Clear | Low-Profile Permanent | |
| ALGT45J-F2HR | 45-inch | Red/White | • | • | • | Red | Hook | |
| ALGT45J-F2HMR | 45-inch | Red/White | • | • | • | Red | Hook | • |
| ALGT45J-F2HC | 45-inch | Red/White | • | • | • | Clear | Hook | |
| ALGT45J-F2HMC | 45-inch | Red/White | • | • | • | Clear | Hook | • |
| ALGT53J-F2HRC | 53-inch | Red/White | • | • | • | Red/Clear/Red | Hook | |
| ALGT53J-F2HMRC | 53-inch | Red/White | • | • | • | Red/Clear/Red | Hook | • |
| ALGT53J-F2HC | 53-inch | Red/White | • | • | • | Clear | Hook | |
| ALGT53J-F2HMC | 53-inch | Red/White | • | • | • | Clear | Hook | • |



ALGT21-FIRE1 (without interface module, low-profile permanent mount)



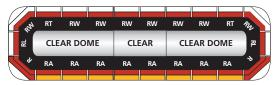
ALGT45J-F2HR (without interface module, hook mount) ALGT45J-F2HMR (with interface module, hook mount)



ALGT45J-F2HC (without interface module, hook mount) ALGT45J-F2HMC (with interface module, hook mount)

| gill | RT | RW | RW | RW | RW | RW | RW | RT | AL. |
|------|-----|-----|----|-----|----|----|-------|----|-----|
| 로 | REI | DON | ΙE | CLE | AR | RE | D DOI | ME | 2 |
| * | RA | RA | RA | RA | RA | RA | RA | RA | * |

ALGT53J-F2HRC (without interface module, hook mount) ALGT53J-F2HMRC (with interface module, hook mount)




ALGT53J-F2HC (without interface module, hook mount) ALGT53J-F2HMC (with interface module, hook mount)



HOW TO ORDER: DISCRETE MODELS

| MODEL | LENGTH | WARNING LIGHT CAPABILITY | WHITE LED FLOOD LIGHTS | WHITE LED TD/ ALLEY LIGHTS | TOP DOME COLOR | MOUNT | DISCRETE |
|-----------------|---------|--------------------------------|---------------------------|-------------------------------|-------------------|-----------------------|----------|
| ALGT21D-FIRE1 | 21-inch | Red/White | | Takedowns only | Clear | Low-Profile Permanent | • |
| ALGT21D-NFPA20D | 21-inch | Red/White | | Takedowns only | Clear | Low-Profile Permanent | • |
| ALGT21D-NFPA20P | 21-inch | Red/White | | Takedowns only | Clear | Low-Profile Permanent | • |
| ALGT21D-NFPA21 | 21-inch | Red/White | | Takedowns only | Clear | Low-Profile Permanent | • |
| ALGT21D-NFPA22 | 21-inch | Red | | | Clear | Low-Profile Permanent | • |
| ALGT53D-NFPA2 | 53-inch | Red/White | • | | Clear | Permanent | • |
| ALGT61D-NFPA2 | 61-inch | Red/White | • | | Clear | Permanent | • |
| ALGT61D-NFPA1 | 61-inch | Red/White | | | Red | Permanent | • |
| ALGT70D-NFPA2 | 70-inch | Red/White | • | | Clear | Flat | • |







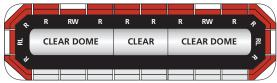


ALGT21D-FIRE1

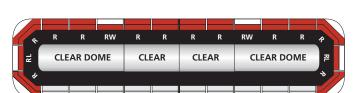
ALGT21D-NFPA20D

ALGT21D-NFPA20P


ALGT21D-NFPA22



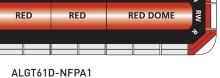





ALGT61D-NFPA2



ALGT53D-NFPA2





ALGT70D-NFPA2

